Individual Report	QCMD 2022 Hepatitis B Virus DNA EQA Programme	

Catalogue Code:	Ref Code:	Challenge:	Analysis Type:	Dataset:	Report UID:	Laboratory	
QAV994110	HBVDNA22	C1	Qualitative and Quantitative	523034	2677/523034/4312	CZ023	

Intended Results / Panel Composition

Sample Code	Sample Content	Matrix	SampleDetectionRelationships ^[1] Frequency ^[2]		Sample Status ^[3]	Consensus (IU/ml) ^[4]		Range ^[5]	
						(Log ₁₀)	(n)		
HBVDNA22C1-01	HBV Type D	Plasma	-	Frequently Detected	CORE	2.968	209	1.869 - 5.820	
HBVDNA22C1-02	HBV Type A	Plasma	-	Frequently Detected	CORE	2.804	209	2.201 - 5.584	
HBVDNA22C1-03	HBV Type A	Plasma	-	Frequently Detected	CORE	2.835	209	1.903 - 5.702	
HBVDNA22C1-04	HBV Type D	Plasma	-	Frequently Detected	CORE	2.675	209	2.083 - 5.115	

[1] Sample Relationships: Indicates the relationships of the samples within this challenge. The highest titre member of dilution series DS1 is indicated by DS1_1 and further members of the series as DS1_2, DS1_3 etc. in order of reducing titre. Additional dilution series are indicated by DS2 (e.g DS2_1, DS2_2 etc.), DS3 (e.g. DS3_1, DS3_2 etc.). If one duplicate pair is present this is indicated by 'D1'. Further duplicate pairs are indicated by 'D2', 'D3' etc.
[2] Detection Frequency: To aid qualitative analysis each panel member is assigned a frequency of detection. This is based on the peer group consensus of all qualitative results returned from participants within the EQA challenge / distribution.

[3] **Sample Status:** EQA samples are defined as "CORE" or "EDUCATIONAL". Core proficiency samples are reviewed by the QCMD Scientific Expert(s). This is on the basis of scientific information, clinical relevance, current literature and, where appropriate, professional clinical guidelines. Participating laboratories are expected to report core proficiency samples correctly within the EQA challenge / distribution.

[4] **Consensus (IU/mI):** Mean consensus (Log₁₀) calculated from data returned by participants with outliers removed and number of quantitative results (n) returned for each panel member.

[5] **Range:** Maximum and minimum quantitative value (IU/mI) reported by participants within this challenge without outliers removed. *For further details please refer to the current participant manual.*

Your Summary Results

Units	IU/ml
EQA Assessment Group ^[1]	Commercial
Core Panel Detection (Qualitative) Score ^[2]	0
Core Panel Estimation (Quantitative) Score ^[3]	0

Individual	QCMD 2022 Hepatitis B Virus DNA EQA	QCMD
Report	Programme	Quality Cantrol for Molecular Diagnostic

Catalogue Code:	Ref Code:	Challenge:	Analysis Type:	Dataset:	Report UID:	Laboratory	
QAV994110	HBVDNA22	C1	Qualitative and Quantitative	523034	2677/523034/4312	CZ023	

Core Panel Members Results

Sample Code	Unitage	e EQA Assessment Group Consensus ^[4]	SD [5]	Quantitative Result		Qualitative Result		
		Your Result [^{6]}	Estimation Score ^[7]	Percentage Correct (All) ^[8]	Your Result ^[9]	Detection Score ^[10]		
HBVDNA22C1-01	IU/ml	2.965	0.159	3.043	0	99.3	Positive	0
HBVDNA22C1-02	IU/ml	2.802	0.128	2.739	0	98.6	Positive	0
HBVDNA22C1-03	IU/ml	2.831	0.138	2.885	0	99.3	Positive	0
HBVDNA22C1-04	IU/ml	2.675	0.147	2.704	0	99.3	Positive	0

All quantitative values above expressed in Log $_{10}$ IU/ml.

[1] **EQA Assessment Group:** To aid data analysis, participant results are grouped according to the molecular amplification/detection method specified within their molecular workflow for this challenge / distribution. For further details refer to the *Additional Information: Individual Panel Member Analysis* section of this report.

[2] Core Panel Detection (Qualitative) Score: An overall core panel detection score provided per challenge / distribution.

[3] Core Panel Estimation (Quantitative) Score: An overall core panel estimation score provided per challenge / distribution.

[4] EQA Assessment Group Consensus: The mean value for all results within your EQA assessment group.

[5] **SD:** The standard deviation for results from your EQA assessment group.

[6] Your Quantitative Result: The quantitative result you returned for each sample within this EQA challenge. LOD/NR (limit of detection or not reported).

[7] Estimation Score: Your estimation (quantitative) scores are calculated based on your variation from the consensus for your EQA assessment group. With 0 (zero) scored if the quantitative value you reported is within one standard deviation (SD) from your EQA assessment group consensus, 1 (one) if your quantitative value is between one and two SDs, 2 (two) if your quantitative value is within two and three SDs and 3 (three) if your quantitative value is more than three SDs from the mean of your EQA assessment group.

[8] Percentage Correct (AII): Percentage of datasets (%) reporting the correct qualitative results for each panel member.

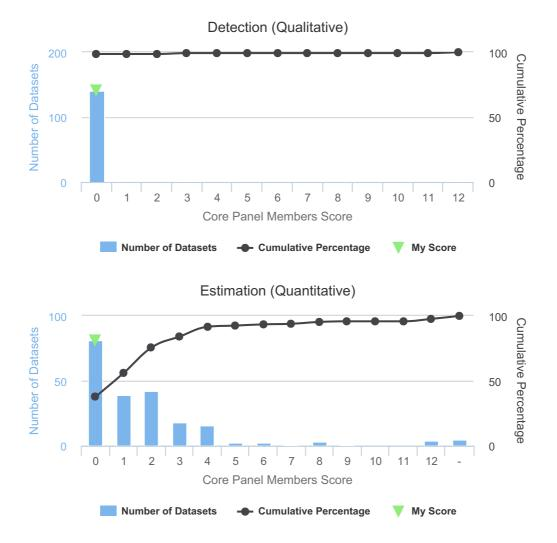
[9] Your Qualitative Result: The qualitative result you reported for each sample within this EQA challenge / distribution.

[10] **Detection Score:** Your detection (qualitative) scores are based on the assigned detection frequency of each panel members, where 0 (zero) is "highly satisfactory" and 3 (three) is "highly unsatisfactory". Scores are provided for individual panel members.

For further details please refer to the current participant manual.

Individual Report	QCMI Progr	D 2022 Ho amme	epatitis B Virus DN	A EQA		
Catalogue Code:	Ref Code:	Challenge:	Analysis Type:	Dataset:	Report UID:	Laboratory
QAV994110	HBVDNA22	C1	Qualitative and Quantitative	523034	2677/523034/4312	CZ023

Core Panel Member Score Breakdown



Core Panel Member Score Breakdown - Detection: This figure gives you a breakdown of the qualitative detection scores for all qualitative datasets returned within this EQA challenge / distribution independent of the EQA assessment group. Panel detection scores are generated from only those panel members that are defined as "CORE".

Core Panel Member Score Breakdown - Estimation: This figure gives you a breakdown of the quantitative estimation scores for all quantitative datasets returned within this EQA challenge / distribution independent of the EQA assessment group. Panel estimation scores are based on positive core panel members only. Those datasets that did not return quantitative values for all core samples are represented by '-'.

For further details please refer to the current participant manual.

Individual Report	QCM Prog	D 2022 He ramme	epatitis B Virus	DNA EQA		
Catalogue Code:	Ref Code:	Challenge:	Analysis Type:	Dataset:	Report UID:	Laboratory

523034

2677/523034/4312

CZ023

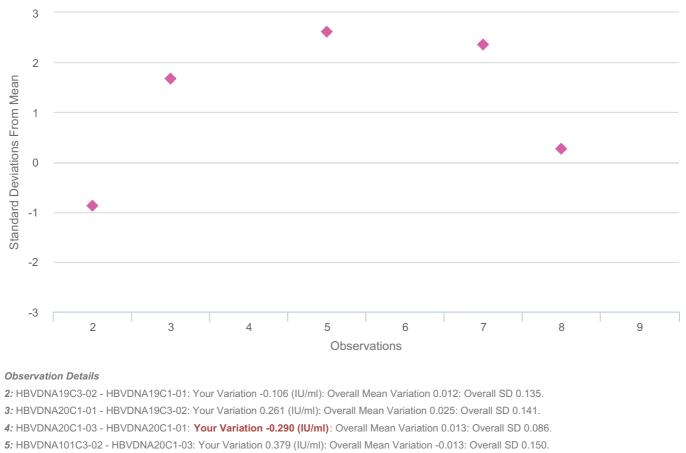
Duplicate Sample Performance Over Time

HBVDNA22

C1

Series 3: HBV Type A

QAV994110



6: HBVDNA21C1-03 - HBVDNA101C3-02: Your Variation -0.957 (IU/ml): Overall Mean Variation -0.011: Overall SD 0.153.

7: HBVDNA21C1-04 - HBVDNA21C1-03: Your Variation 0.237 (IU/ml): Overall Mean Variation 0.007: Overall SD 0.098.

8: HBVDNA21C3-02 - HBVDNA21C1-04: Your Variation 0.046 (IU/ml): Overall Mean Variation -0.001: Overall SD 0.175.

9: HBVDNA22C1-03 - HBVDNA21C3-02: Your Variation 0.489 (IU/mI): Overall Mean Variation -0.003: Overall SD 0.146.

QCMD monitors your laboratory's performance over time based on the reported quantitative variation between duplicate panel members within the EQA challenge and, where appropriate, across EQA challenges.

The mean variation and standard deviation are calculated from the quantitative variation reported by each participant between duplicate panel members in the same unit of measurement once outliers have been removed. (See 'Observation Details')

Previous and current observations are plotted on the chart as the number of standard deviations your variation was from the mean variation for all participants who submitted corresponding results in the same unitage.

Any reported variation greater than ±3 SD will not be shown on the graph, but your variation value will be provided **in red** in the *Observation Details*. When "N/A" is displayed for an observation, either no valid quantitative results were provided or there was a change in reported unitage.

Note: This feature generates comparisons to previous challenge participation based on taking the first dataset submitted regardless of workflow. This context should be considered for participants who routinely submit for multiple workflows.

Individual	QCMD 2022 Hepatitis B Virus DNA EQA	QCAD
Report	Programme	Quality Control for Malecular Diagnostics

Catalogue Code:	Ref Code:	Challenge:	Analysis Type:	Dataset:	Report UID:	Laboratory
QAV994110	HBVDNA22	C1	Qualitative and Quantitative	523034	2677/523034/4312	CZ023

My Workflow Details

The details of the workflow(s) used to submit your results for this challenge.

Name	Hepatitis B Virus (HBV) PCR Kit (v3)
Description	
Targets	V hepatitis B virus
Assays	 <i>Extraction</i> - Manual Extraction Process Commercial Kit Manufacturer: <i>GeneProof</i> Kit Type: <i>PathogenFree DNA Isolation Kit</i> <i>Amplification</i> - GeneProof - croBEE Real-Time PCR System Commercial Kit Manufacturer: <i>GeneProof</i> Kit Manufacturer: <i>GeneProof</i> Kit Manufacturer: <i>GeneProof</i> Kit Type: <i>Hepatitis B Virus (HBV) PCR Kit</i> Kit Version: <i>ISEX</i>

Further Programme Details

Number of Participants	256
Number of Countries	35
Number of Respondents	235
Number of Datasets Submitted	252
Quantitative Results Returned (All)	214 (84.9%)
- Quantitative Results Returned (IU/mI)	210 (98.1%)
- Quantitative Results Returned (Copies/ml)	4 (1.9%)
Qualitative Results Returned	143 (56.7%)

EQA Programme Aims

To assess the proficiency of laboratories in the detection and quantitation of hepatitis B virus (HBV). To assess the proficiency of laboratories in the detection and quantitation in different HBV genotypes.

Individual Report	QCMD 2022 Hej Programme	patitis B Virus DNA	EQA	Y	and the second se	

Catalogue Code:	Ref Code:	Challenge:	Analysis Type:	Dataset:	Report UID:	Laboratory
QAV994110	HBVDNA22	C1	Qualitative and Quantitative	523034	2677/523034/4312	CZ023

Feedback and Enquiries

Participants are encouraged to read the QCMD Participants' Manual, which can be downloaded from the QCMD website.

Any enquiries should be submitted through the 'Contact Us' form that you can find in the 'Help' section of your QCMD (ITEMS) Participant Profile Area.

Catalogue Code:	Ref Code:	Challenge:	Analysis Type:	Dataset:	Report UID:	Laboratory
QAV994110	HBVDNA22	C1	Qualitative and Quantitative	523034	2677/523034/4312	CZ023

Panel member analysis is separated into CORE samples followed by EDUCATIONAL samples.

Additional Core Samples Information

The following section has been categorised as shown below:

Core ► Quantitative ► IU/ml ► Qualitative

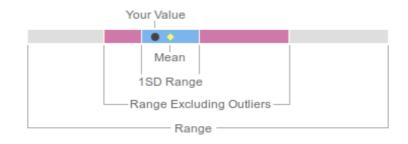
Individual Panel Member Analysis (Quantitative)

Quantitative analysis for each panel member is provided in relation to your EQA assessment group. EQA assessment groups are established using the molecular workflow information reported by all participants within this EQA challenge / distribution. The principal level of assessment is at the individual method level which is defined based on your reported "amplification/detection method" and other laboratories using the same or similar amplification/detection methods.

To allow meaningful assessment at the individual method level the EQA assessment group must consist of 5 or more datasets. If there are not sufficient datasets at the individual method level then your results will be included within a higher EQA assessment group based on whether it is a commercial or in house technology/method. The highest level assessment grouping is all reported results using the same unit of measurement (i.e. Copies/ml or IU/ml).

The results below provide a breakdown of participant reported values on each of the panel members within this EQA challenge / distribution. Your result for each panel member is indicated by "your value". You can compare your value to the "mean" within your EQA assessment group and the overall consensus for each sample within this EQA challenge / distribution.

Key



Individual Report QCMD 2022 Hepatitis B Virus DNA EQA Programme Catalogue Code: Ref Code: Challenge: Analysis Type: Dataset:							
Catalogue Code:	Re	f Code:	Challenge:	Analysis Type:	Dataset:	Report UID:	Laboratory

2677/523034/4312

CZ023

523034

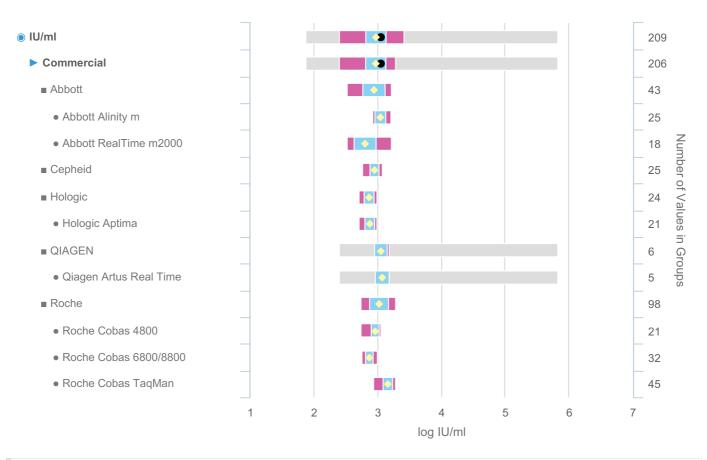
HBVDNA22C1-01 - Quantitative Results Breakdown (IU/ml)

C1

HBVDNA22

QAV994110

Sample Code	Sample Content	Matrix	Sample Relationships	Detection Frequency	Sample Status	Consensus (IU/ml)		Range
						(Log ₁₀)	(n)	
HBVDNA22C1-01	HBV Type D	Plasma	-	Frequently Detected	CORE	2.968	209	1.869 - 5.820



Groups below n=5: GeneProof (n=4), GeneProof - GeneProof Real Time PCR kit (n=4), Hologic - Hologic Panther Fusion (n=3), Hong Kong CH Gene (n=2), Hong Kong CH Gene - HK CH Gene Real Time PCR (n=2), Idil Biotech (n=1), Idil Biotech - Idil Biotech RevoDx Real Time (n=1), QIAGEN - Qiagen NeuMoDx (n=1), Sacace (n=1), Sacace - Sacace Real TM (n=1), Sansure Biotech (n=2), Sansure Biotech - Sansure Real time PCR (n=2), In-House (n=3), In-House - Real-time In-House PCR (n=3)

Individual Report QCMD 2022 Hepatitis B Virus DNA EQA Programme Catalague Cada: Bat Cada:							
Catalogue Code:	Re	f Code:	Challenge:	Analysis Type:	Dataset:	Report UID:	Laboratory

2677/523034/4312

CZ023

523034

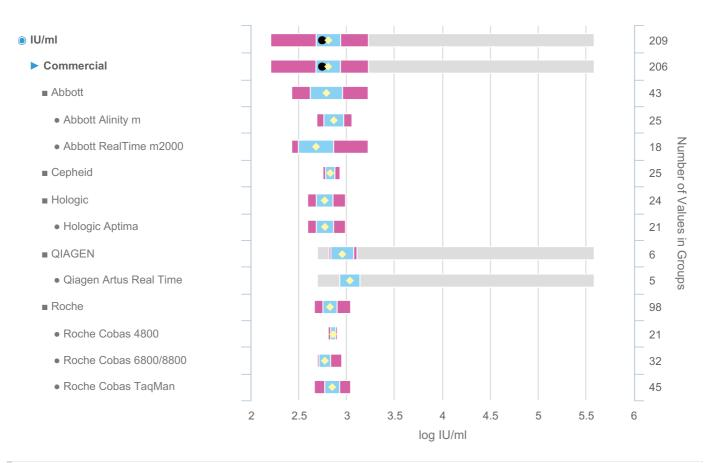
HBVDNA22C1-02 - Quantitative Results Breakdown (IU/ml)

C1

HBVDNA22

QAV994110

Sample Code	Sample Content	Matrix	Sample Relationships	Detection Frequency	Sample Status	Consens (IU/ml)	us	Range
						(Log ₁₀)	(n)	
HBVDNA22C1-02	HBV Type A	Plasma	-	Frequently Detected	CORE	2.804	209	2.201 - 5.584



Groups below n=5: GeneProof (n=4), GeneProof - GeneProof Real Time PCR kit (n=4), Hologic - Hologic Panther Fusion (n=3), Hong Kong CH Gene (n=2), Hong Kong CH Gene - HK CH Gene Real Time PCR (n=2), Idil Biotech (n=1), Idil Biotech - Idil Biotech RevoDx Real Time (n=1), QIAGEN - Qiagen NeuMoDx (n=1), Sacace (n=1), Sacace - Sacace Real TM (n=1), Sansure Biotech (n=2), Sansure Biotech - Sansure Real time PCR (n=2), In-House (n=3), In-House - Real-time In-House PCR (n=3)

Individual Report QCMD 2022 Hepatitis B Virus DNA EQA Programme Catalogue Code: Ref Code: Challenge: Analysis Type: Dataset:							
Catalogue Code:	Re	f Code:	Challenge:	Analysis Type:	Dataset:	Report UID:	Laboratory

523034

2677/523034/4312

CZ023

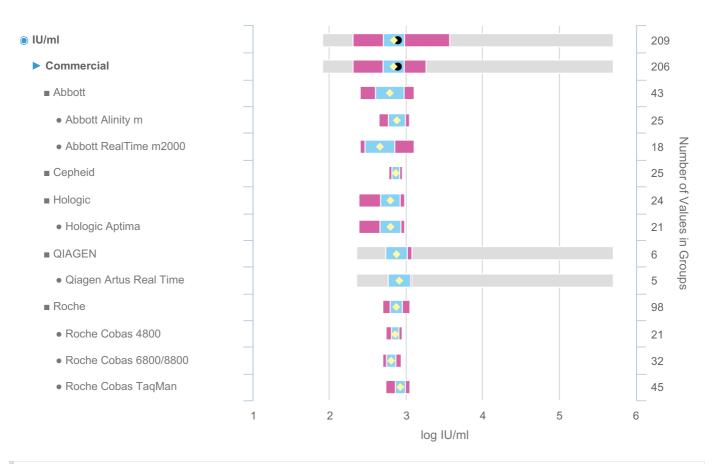
HBVDNA22C1-03 - Quantitative Results Breakdown (IU/ml)

C1

HBVDNA22

QAV994110

Sample Code	Sample Content	Matrix	Sample Relationships	Detection Frequency	Sample Status	Consensus (IU/ml)				Range
						(Log ₁₀)	(n)			
HBVDNA22C1-03	HBV Type A	Plasma	-	Frequently Detected	CORE	2.835	209	1.903 - 5.702		



Groups below n=5: GeneProof (n=4), GeneProof - GeneProof Real Time PCR kit (n=4), Hologic - Hologic Panther Fusion (n=3), Hong Kong CH Gene (n=2), Hong Kong CH Gene - HK CH Gene Real Time PCR (n=2), Idil Biotech (n=1), Idil Biotech - Idil Biotech RevoDx Real Time (n=1), QIAGEN - Qiagen NeuMoDx (n=1), Sacace (n=1), Sacace - Sacace Real TM (n=1), Sansure Biotech (n=2), Sansure Biotech - Sansure Real time PCR (n=2), In-House (n=3), In-House - Real-time In-House PCR (n=3)

Individual Report QCMD 2022 Hepatitis B Virus DNA EQA Programme Catalague Cada: Datacatic							
Catalogue Code:	Re	f Code:	Challenge:	Analysis Type:	Dataset:	Report UID:	Laboratory

523034

2677/523034/4312

CZ023

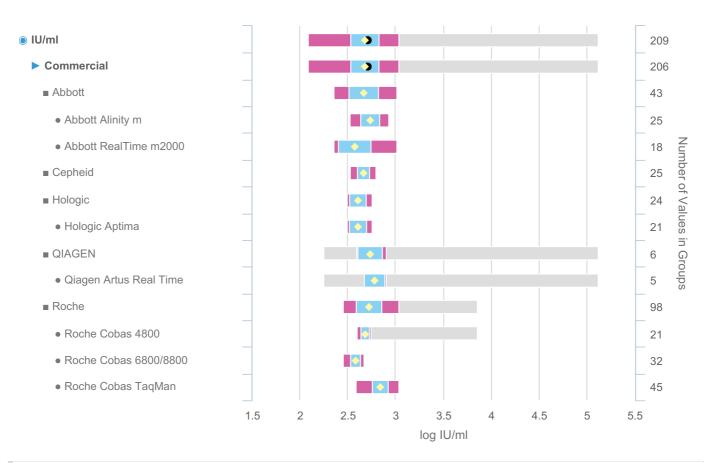
HBVDNA22C1-04 - Quantitative Results Breakdown (IU/ml)

C1

HBVDNA22

QAV994110

Sample Code	Sample Content	Matrix	Sample Relationships	Detection Frequency	Sample Status	Consensus (IU/mI)		Range
						(Log ₁₀)	(n)	
HBVDNA22C1-04	HBV Type D	Plasma	-	Frequently Detected	CORE	2.675	209	2.083 - 5.115



Groups below n=5: GeneProof (n=4), GeneProof - GeneProof Real Time PCR kit (n=4), Hologic - Hologic Panther Fusion (n=3), Hong Kong CH Gene (n=2), Hong Kong CH Gene - HK CH Gene Real Time PCR (n=2), Idil Biotech (n=1), Idil Biotech - Idil Biotech RevoDx Real Time (n=1), QIAGEN - Qiagen NeuMoDx (n=1), Sacace (n=1), Sacace - Sacace Real TM (n=1), Sansure Biotech (n=2), Sansure Biotech - Sansure Real time PCR (n=2), In-House (n=3), In-House - Real-time In-House PCR (n=3)

Individual	QCMD 2022 Hepatitis B Virus DNA EQ	A QCMD
Report	Programme	Quality Control for Malecular Diagnostics

Catalogue Code:	Ref Code:	Challenge:	Analysis Type:	Dataset:	Report UID:	Laboratory	
QAV994110	HBVDNA22	C1	Qualitative and Quantitative	523034	2677/523034/4312	CZ023	

Individual Panel Member Analysis (Qualitative)

Qualitative analysis for each panel member is provided in relation to your EQA assessment group. EQA assessment groups are established using the molecular workflow information reported by all participants within this EQA challenge / distribution. The principal level of assessment is at the individual method level which is defined based on your reported "amplification/detection method" and other laboratories using the same or similar amplification/detection methods.

To allow meaningful assessment at the individual method level the EQA assessment group must consist of 5 or more datasets. If there are not sufficient datasets at the individual method level then your results will be included within a higher EQA assessment group based on whether it is a commercial or in house technology/method. The highest level assessment grouping is "All" participant reported qualitative results.

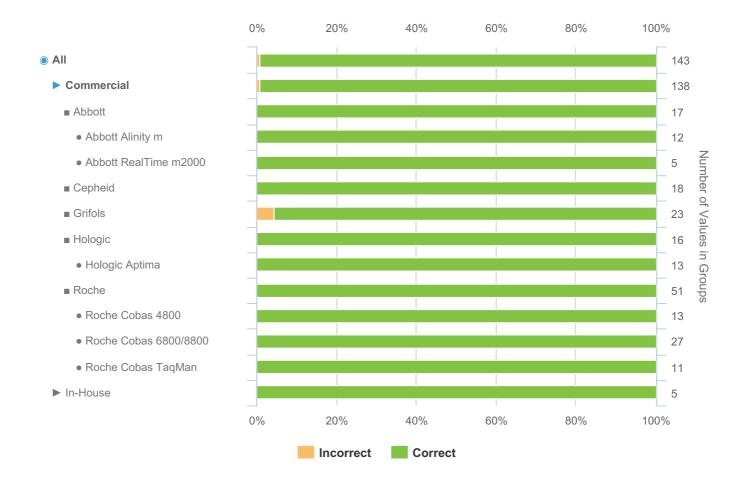
A breakdown of qualitative results reported by participants on each of the panel members within this EQA challenge / distribution is provided below. You can compare your results to those within your EQA assessment group and those obtained within other EQA assessment groups or to the overall consensus for each sample within this EQA challenge / distribution.

Individual Report	QCMI Progr) 2022 He amme	epatitis B Virus DN	A EQA		
Ostala mus Osdav	Defender	01	Amelia Tomos	Deteration	Dament LUD:	Laborations

Catalogue Code:	Ref Code:	Challenge:	Analysis Type:	Dataset:	Report UID:	Laboratory	
QAV994110	HBVDNA22	C1	Qualitative and Quantitative	523034	2677/523034/4312	CZ023	

HBVDNA22C1-01 - Qualitative Results Breakdown

Sample Code	Sample Content	Matrix	Sample Relationships	Detection Frequency	Sample Status	Percentage Correc (All)	
						(%)	(n)
HBVDNA22C1-01	HBV Type D	Plasma	-	Frequently Detected	CORE	99.3	143



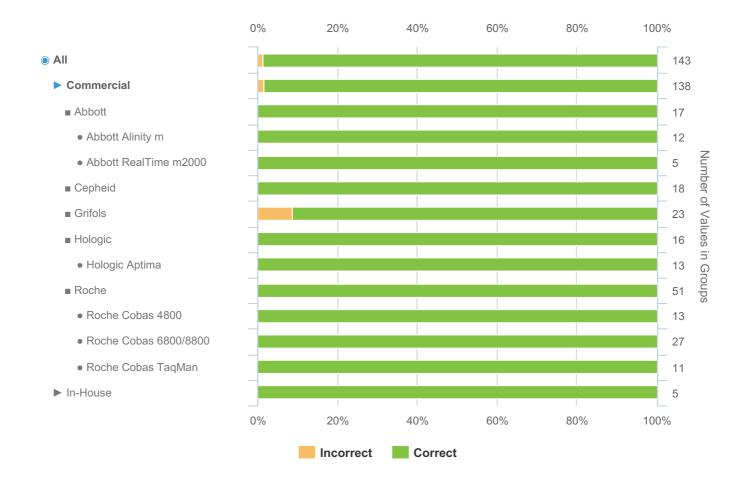
Groups below n=5: AmpliSens (n=1), AmpliSens - AmpliSens Real Time PCR (n=1), GFE Blut (n=1), GFE Blut - GFE Blut PoET (n=1), GeneProof (n=4), GeneProof - GeneProof Real Time PCR kit (n=4), Hologic - Hologic Panther Fusion (n=3), Hong Kong CH Gene (n=2), Hong Kong CH Gene - HK CH Gene Real Time PCR (n=2), QIAGEN (n=3), QIAGEN - Qiagen Artus Real Time (n=2), QIAGEN - Qiagen NeuMoDx (n=1), Sacace (n=2), Sacace - Sacace Real TM (n=2)

Individua Report	al	QCME Progra) 2022 He amme	epatitis B Virus DN	A EQA	Y	
0-4-10	Jan D	- 6 0 - 1 - 1	01	Amelia Tomas	Deteration	Dement II	Laborations

Catalogue Code:	Ref Code:	Challenge:	Analysis Type:	Dataset:	Report UID:	Laboratory	
QAV994110	HBVDNA22	C1	Qualitative and Quantitative	523034	2677/523034/4312	CZ023	

HBVDNA22C1-02 - Qualitative Results Breakdown

Sample Code	Sample Content	Matrix	Sample Relationships	Detection Frequency	Sample Status	Percentage Correct (AII)	
						(%)	(n)
HBVDNA22C1-02	HBV Type A	Plasma	-	Frequently Detected	CORE	98.6	143



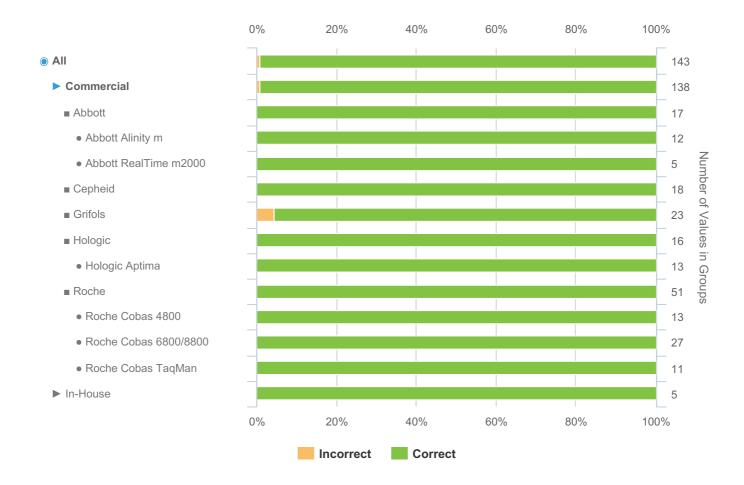
Groups below n=5: AmpliSens (n=1), AmpliSens - AmpliSens Real Time PCR (n=1), GFE Blut (n=1), GFE Blut - GFE Blut PoET (n=1), GeneProof (n=4), GeneProof - GeneProof Real Time PCR kit (n=4), Hologic - Hologic Panther Fusion (n=3), Hong Kong CH Gene (n=2), Hong Kong CH Gene - HK CH Gene Real Time PCR (n=2), QIAGEN (n=3), QIAGEN - Qiagen Artus Real Time (n=2), QIAGEN - Qiagen NeuMoDx (n=1), Sacace (n=2), Sacace - Sacace Real TM (n=2)

Individual Report	QCMI Progr) 2022 He amme	epatitis B Virus DN	A EQA		
Ostala mus Osdav	Defender	01	Amelia Tomos	Deteration	Dament LUD:	Laborations

Catalogue Code:	Ref Code:	Challenge:	Analysis Type:	Dataset:	Report UID:	Laboratory	
QAV994110	HBVDNA22	C1	Qualitative and Quantitative	523034	2677/523034/4312	CZ023	

HBVDNA22C1-03 - Qualitative Results Breakdown

Sample Code	Sample Content	Matrix	Sample Relationships	Detection Frequency	Sample Status	Percentage Correc (All)	
						(%)	(n)
HBVDNA22C1-03	HBV Type A	Plasma	-	Frequently Detected	CORE	99.3	143




Groups below n=5: AmpliSens (n=1), AmpliSens - AmpliSens Real Time PCR (n=1), GFE Blut (n=1), GFE Blut - GFE Blut PoET (n=1), GeneProof (n=4), GeneProof - GeneProof Real Time PCR kit (n=4), Hologic - Hologic Panther Fusion (n=3), Hong Kong CH Gene (n=2), Hong Kong CH Gene - HK CH Gene Real Time PCR (n=2), QIAGEN (n=3), QIAGEN - Qiagen Artus Real Time (n=2), QIAGEN - Qiagen NeuMoDx (n=1), Sacace (n=2), Sacace - Sacace Real TM (n=2)

Individual Report		QCMD Progra) 2022 He amme	epatitis B Virus DN	A EQA	Y		
0-4-10	la D	- 6 0 - 1 - 1		An sharis Transs	Deteration	Deventu	ID.	Laborations

Catalogue Code:	Ref Code:	Challenge:	Analysis Type:	Dataset:	Report UID:	Laboratory	
QAV994110	HBVDNA22	C1	Qualitative and Quantitative	523034	2677/523034/4312	CZ023	

HBVDNA22C1-04 - Qualitative Results Breakdown

Sample Code	Sample Content	Matrix Sample Detection Relationships Frequency			Sample Status	Percentage Correct (All)	
						(%)	(n)
HBVDNA22C1-04	HBV Type D	Plasma	-	Frequently Detected	CORE	99.3	143



Groups below n=5: AmpliSens (n=1), AmpliSens - AmpliSens Real Time PCR (n=1), GFE Blut (n=1), GFE Blut - GFE Blut PoET (n=1), GeneProof (n=4), GeneProof - GeneProof Real Time PCR kit (n=4), Hologic - Hologic Panther Fusion (n=3), Hong Kong CH Gene (n=2), Hong Kong CH Gene - HK CH Gene Real Time PCR (n=2), QIAGEN (n=3), QIAGEN - Qiagen Artus Real Time (n=2), QIAGEN - Qiagen NeuMoDx (n=1), Sacace (n=2), Sacace - Sacace Real TM (n=2)

Individual Report	QCMD 2022 He Programme	epatitis B Virus DNA	EQA	Y	

Catalogue Code:	Ref Code:	Challenge:	Analysis Type:	Dataset:	Report UID:	Laboratory
QAV994110	HBVDNA22	C1	Qualitative and Quantitative	523034	2677/523034/4312	CZ023

QCMD © 2022. The QCMD EQA programme samples, associated reports and data generated during this programme are intended for External Quality Assessment (EQA) and Proficiency Testing (PT) purposes only. QCMD operates according to a strict Code of Practice which is in line with ISO/IEC 17043 and associated standards. Data reported in QCMD programmes is representative of a laboratory's standard diagnostic testing protocols irrespective of the technology they use. The data provided in the reports are based on technical information provided by the individual laboratories as part of the assessment process, as such it does not constitute a formal technology method comparison. All text and images produced by QCMD are the property of QCMD unless otherwise stated.

The reproduction and use of these materials is not permitted without the express written consent of QCMD. The use of the information provided in QCMD reports for commercial purposes is strictly prohibited.