







Built-in Security Camera (AMOS Only)

Monitor the door and the garage from one device Easy to check if the garage door is firmly closed

Extra Safety

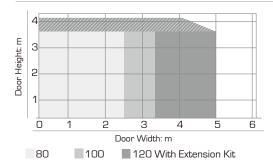
Smooth operation with soft start/stop Obstruction detection sensor Lighten up every corner of your garage.

Smartphone Control

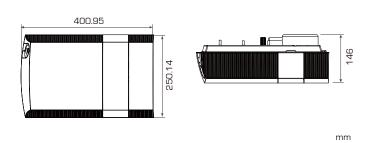
Remotely open and close doors with the Chow! app Programming the motor through Chow! app Extra home security and convenience with the Chow! Cam



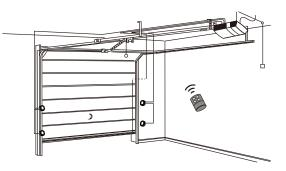
Application Diagram



Dimensions



Basic Installation





Model Name	AMOS 80/100/120	MARBLE 80/100/120
Peak Pulling Force	800N/1000N/1200N	800N/1000N/1200N
Motor Volt	DC24V	DC24V
Power	80W/100W/144W	80W/100W/144W
Rated Door Area	16m ^{2/} 18m ^{2/} 24m ²	16m ^{2/} 18m ^{2/} 24m ²
Rail	Steel	Steel
Rail Length	3.3m/3.6m/3.9m	3.3m/3.6m/3.9m
Drive	Chain/Belt	Chain/Belt
Speed (mm/sec)	140	140
Soft Start / Soft Stop	V	V
Lighting System	LED	LED
Self Learn Force System	V	V
Accessories		
Smart Phone Control	V (Standard)	V (Standard)
4 Button Transmitters	X2	X2
Wall Transmitters (Optional)	•	•
Safety Beams (Optional)	•	•
Wireless Keypad (Optional)	•	•
Wireless Doorbell (Optional)	•	•
IP Camera (Optional)	•	•
Built-in IP Security Camera (AMOS Only)	•	

Security System

Basic Access Kit



Gate Opener, 2x Transmitters, Chow! app

Smart Starter Kit



Gate Opener, 2x Transmitters, Chow! app, Chow Bell

Secure Pro Kit



Gate Opener, 2x Transmitters, Chow! app, Chow Bell, Chow Cam



Basic Access Kit (gate opener, transmitters 2 pcs, Chow App). Smart Starter Kit (gate opener, transmitters 2 pcs, Chow App, Chow Bell). Secure Pro Kit (gate opener, transmitters 2 pcs, Chow App, Chow Bell, Chow Cam).