QCMD 2021 Neisseria gonorrhoeae DNA EQA Programme



Catalogue Code: QAB034126

Ref Code: NgDNA21 Challenge: C2 Analysis Type: Qualitative **Dataset:** 469994

Report UID: 2677/469994/3591

Laboratory CZ023

Intended Results / Panel Composition

Sample Code Sample Conte	Sample Content	Matrix	Sample Relationships	Detection Frequency ^[2]	Sample Status ^[3]	Percentag Correct (A	
						(%)	(n)
NgDNA21C2-01	N. gonorrhoeae	Simulated Swab	DS1_2	Frequently Detected	CORE	100.0	51
NgDNA21C2-02	N. gonorrhoeae	Simulated Swab	DS1_1	Frequently Detected	CORE	100.0	51
NgDNA21C2-03	N. gonorrhoeae	Urine		Frequently Detected	CORE	100.0	51
NgDNA21C2-04	Negative	Urine		Negative	CORE	100.0	51
NgDNA21C2-05	N. gonorrhoeae + C. trachomatis (LGV)	Urine		Frequently Detected	CORE	100.0	51

[1] **Sample Relationships:** Indicates the relationships of the samples within this challenge. The highest titre member of dilution series DS1 is indicated by DS1_1 and further members of the series as DS1_2, DS1_3 etc. in order of reducing titre. Additional dilution series are indicated by DS2 (e.g DS2_1, DS2_2 etc.), DS3 (e.g. DS3_1, DS3_2 etc.). If one duplicate pair is present this is indicated by 'D1'. Further duplicate pairs are indicated by 'D2', 'D3' etc.

- [2] **Detection Frequency:** To aid qualitative analysis each panel member is assigned a frequency of detection. This is based on the peer group consensus of all qualitative results returned from participants within the EQA challenge / distribution.
- [3] Sample Status: EQA samples are defined as "CORE" or "EDUCATIONAL". Core proficiency samples are reviewed by the QCMD Scientific Expert(s). This is on the basis of scientific information, clinical relevance, current literature and, where appropriate, professional clinical guidelines. Participating laboratories are expected to report core proficiency samples correctly within the EQA challenge / distribution.
- [4] **Percentage Correct (All):** Percentage of datasets (%) reporting the correct qualitative result and the total number of datasets (n) reported for each panel member.

For further details please refer to the current participant manual.

Your 9	Summary	Results
--------	---------	---------

EQA Assessment Group [1] Commercial

Core Panel Detection (Qualitative) Score [2]



QCMD 2021 Neisseria gonorrhoeae DNA EQA Programme



Catalogue Code: QAB034126

Ref Code: NgDNA21 Challenge: C2 Analysis Type: Qualitative **Dataset:** 469994

Report UID: 2677/469994/3591

Laboratory CZ023

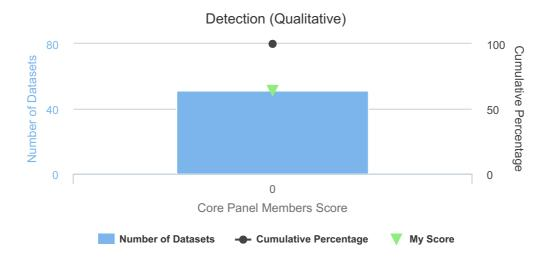
Core Panel Members Results

Sample Code	Qualitative Results		Your Quantitative Data (for information only) [3]			
	Percentage Correct (All)	Your Result	Detection Score	Reported Value	Unitage	Cycle Threshold
NgDNA21C2-01	100.0	Positive	0		N/A	28.34
NgDNA21C2-02	100.0	Positive	0		N/A	25.67
NgDNA21C2-03	100.0	Positive	0		N/A	32.32
NgDNA21C2-04	100.0	Negative	0		N/A	-
NgDNA21C2-05	100.0	Positive	0		N/A	29.63

- [1] **EQA Assessment Group:** To aid data analysis, participant results are grouped according to the molecular amplification/detection method specified within their molecular workflow for this challenge / distribution. For further details refer to the *Additional Information: Individual Panel Member Analysis* section of this report.
- [2] Core Panel Detection (Qualitative) Score: An overall core panel detection score provided per challenge / distribution.
- [3] Quantitative Data (for information only): This is the quantitative value, unitage and cycle threshold you provided when you submitted your results. For qualitative programmes this information is not used as part of your formal EQA assessment.
- [4] Percentage Correct (All): Percentage of datasets (%) reporting the correct qualitative results for each panel member.
- $[5] \begin{tabular}{ll} \textbf{Your Result:} The qualitative result you reported for each sample within this EQA challenge / distribution. } \end{tabular}$
- [6] **Detection Score:** Your detection (qualitative) scores are based on the assigned detection frequency of each panel members, where 0 (zero) is "highly satisfactory" and 3 (three) is "highly unsatisfactory". Scores are provided for individual panel members.

For further details please refer to the current participant manual.

Core Panel Member Score Breakdown



QCMD 2021 Neisseria gonorrhoeae DNA Individual **EQA Programme** Report **Catalogue Code:** Ref Code: Challenge: **Analysis Type:** Dataset: Report UID: Laboratory QAB034126 NgDNA21 469994 2677/469994/3591 CZ023 C2 Qualitative

Core Panel Member Score Breakdown - Detection: This figure gives you a breakdown of the qualitative detection scores for all qualitative datasets returned within this EQA challenge / distribution independent of the EQA assessment group. Panel detection scores are generated from only those panel members that are defined as "CORE".

For further details please refer to the current participant manual.

My Workflow Details

The details of the workflow(s) used to submit your results for this challenge.

Name	STI-CNMX-croBEE (v2)
Description	
Targets	B Mycoplasma genitalium B Neisseria gonorrhoeae B Chlamydia trachomatis
Assays	 Extraction - GeneProof - croBEE NA16 Nucleic Acid Extraction System Commercial Kit Manufacturer: GeneProof Kit Type: 201A Nucleic Acid Extraction Kit
	 Amplification - GeneProof - croBEE Real-Time PCR System Multiplex Commercial Kit Manufacturer: GeneProof Kit Type: GeneProof CT/NG/MG Multiplex PCR Kit Kit Version: ISEX

Further Programme Details

Number of Participants	37
Number of Countries	12
Number of Respondents	36
Number of Datasets Submitted	51
Qualitative Results Returned	51 (100.0%)

EQA Programme Aims

To assess proficiency of laboratories in the detection of Neisseria gonorrhoeae using molecular technologies.

QCMD 2021 Neisseria gonorrhoeae DNA EQA Programme



Catalogue Code: QAB034126

Ref Code: NgDNA21

Challenge: Analysis Type:
C2 Qualitative

Dataset: 469994

Report UID: 2677/469994/3591

Laboratory CZ023

Feedback and Enquiries

Participants are encouraged to read the QCMD Participants' Manual, which can be downloaded from the QCMD website.

Any enquiries should be submitted through the 'Contact Us' form that you can find in the 'Help' section of your QCMD (ITEMS) Participant Profile Area.

QCMD 2021 Neisseria gonorrhoeae DNA EQA Programme



Catalogue Code: QAB034126

Ref Code: NgDNA21

Challenge: C2 Analysis Type: Qualitative **Dataset:** 469994

Report UID: 2677/469994/3591

Laboratory CZ023

Panel member analysis is separated into CORE samples followed by EDUCATIONAL samples.

Additional Core Samples Information

The following section has been categorised as shown below:

Core ► Qualitative

Individual Panel Member Analysis (Qualitative)

Qualitative analysis for each panel member is provided in relation to your EQA assessment group. EQA assessment groups are established using the molecular workflow information reported by all participants within this EQA challenge / distribution. The principal level of assessment is at the individual method level which is defined based on your reported "amplification/detection method" and other laboratories using the same or similar amplification/detection methods.

To allow meaningful assessment at the individual method level the EQA assessment group must consist of 5 or more datasets. If there are not sufficient datasets at the individual method level then your results will be included within a higher EQA assessment group based on whether it is a commercial or in house technology/method. The highest level assessment grouping is "All" participant reported qualitative results.

A breakdown of qualitative results reported by participants on each of the panel members within this EQA challenge / distribution is provided below. You can compare your results to those within your EQA assessment group and those obtained within other EQA assessment groups or to the overall consensus for each sample within this EQA challenge / distribution.

QCMD 2021 Neisseria gonorrhoeae DNA EQA Programme



Catalogue Code: QAB034126

Ref Code: NgDNA21

Challenge: C2 **Analysis Type:**Qualitative

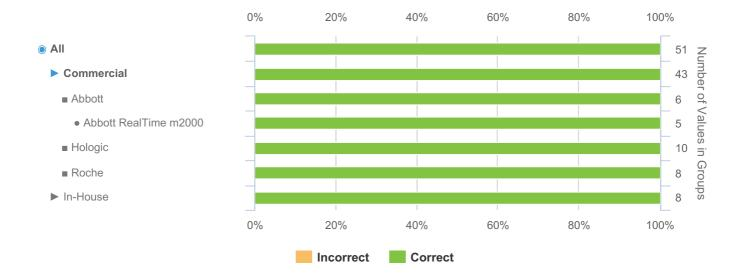
Dataset: 469994

Report UID: 2677/469994/3591

Laboratory CZ023

NgDNA21C2-01 - Qualitative Results Breakdown

Sample Code	Sample Content	Matrix	trix Sample Detection Relationships Frequency		Sample Status	Percentage Correct (All)	
						(%)	(n)
NgDNA21C2-01	N. gonorrhoeae	Simulated Swab	DS1_2	Frequently Detected	CORE	100.0	51



Groups below n=5: AB Analitica (n=4), AB Analitica - AB Analitica REALQUALITY RQ (n=4), Abbott - Abbott Alinity m (n=1), BD Molecular Diagnostics (n=3), BD Molecular Diagnostics - BD ProbeTec (n=1), Diagenode (n=2), Diagenode - Diagenode Real Time kit (n=2), GeneProof (n=4), GeneProof - GeneProof Real Time PCR kit (n=4), QIAGEN (n=3), QIAGEN - QIAGEN Artus Real Time (n=3), Randox (n=1), Randox - Randox Multiplex Array (n=1), Roche - Roche Cobas 4800 (n=4), Roche - Roche Cobas 6800/8800 (n=4), Seegene (n=1), Seegene - Seegene Allplex (n=1), fast-track DIAGNOSTICS (n=1), fast-track DIAGNOSTICS - FTD real time PCR (n=1)

QCMD 2021 Neisseria gonorrhoeae DNA EQA Programme



Catalogue Code: QAB034126

Ref Code: NgDNA21 Challenge: Analysis Type:
C2 Qualitative


Dataset: 469994

Report UID: 2677/469994/3591

Laboratory CZ023

NgDNA21C2-02 - Qualitative Results Breakdown

Sam	ple Code	Sample Content	Matrix	Sample Detection Relationships Frequency		Sample Status	Percentage Correct (All)	
							(%)	(n)
NgD	NA21C2-02	N. gonorrhoeae	Simulated Swab	DS1_1	Frequently Detected	CORE	100.0	51



Groups below n=5: AB Analitica (n=4), AB Analitica - AB Analitica REALQUALITY RQ (n=4), Abbott - Abbott Alinity m (n=1), BD Molecular Diagnostics (n=3), BD Molecular Diagnostics - BD ProbeTec (n=1), Diagenode (n=2), Diagenode - Diagenode Real Time kit (n=2), GeneProof (n=4), GeneProof - GeneProof Real Time PCR kit (n=4), QIAGEN (n=3), QIAGEN - QIAGEN Artus Real Time (n=3), Randox (n=1), Randox - Randox Multiplex Array (n=1), Roche - Roche Cobas 4800 (n=4), Roche - Roche Cobas 6800/8800 (n=4), Seegene (n=1), Seegene - Seegene Allplex (n=1), fast-track DIAGNOSTICS (n=1), fast-track DIAGNOSTICS - FTD real time PCR (n=1)

QCMD 2021 Neisseria gonorrhoeae DNA EQA Programme



Catalogue Code: QAB034126

Ref Code: NgDNA21 Challenge: Analysis Type:
C2 Qualitative


Dataset: 469994

Report UID: 2677/469994/3591

Laboratory CZ023

NgDNA21C2-03 - Qualitative Results Breakdown

Sample Code	Sample Content	Matrix	Sample Relationships	Detection Frequency	Sample Percentage Status (All)		Correct	
						(%)	(n)	
NgDNA21C2-03	N. gonorrhoeae	Urine		Frequently Detected	CORE	100.0	51	



Groups below n=5: AB Analitica (n=4), AB Analitica - AB Analitica REALQUALITY RQ (n=4), Abbott - Abbott Alinity m (n=1), BD Molecular Diagnostics (n=3), BD Molecular Diagnostics - BD ProbeTec (n=1), Diagenode (n=2), Diagenode - Diagenode Real Time kit (n=2), GeneProof (n=4), GeneProof - GeneProof Real Time PCR kit (n=4), QIAGEN (n=3), QIAGEN - QIAGEN Artus Real Time (n=3), Randox (n=1), Randox - Randox Multiplex Array (n=1), Roche - Roche Cobas 4800 (n=4), Roche - Roche Cobas 6800/8800 (n=4), Seegene (n=1), Seegene - Seegene Allplex (n=1), fast-track DIAGNOSTICS (n=1), fast-track DIAGNOSTICS - FTD real time PCR (n=1)

QCMD 2021 Neisseria gonorrhoeae DNA EQA Programme



Catalogue Code: QAB034126

Ref Code: NgDNA21

Challenge: Analysis Type:
C2 Qualitative

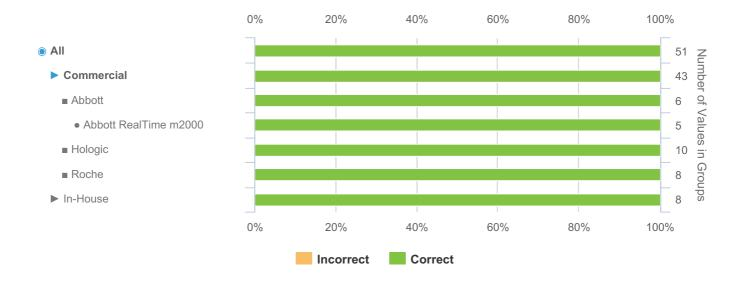
Dataset: 469994

Report UID: 2677/469994/3591

Laboratory CZ023

NgDNA21C2-04 - Qualitative Results Breakdown

Sample Code	Sample Content	Matrix	Sample Relationships	Detection Frequency	Sample Status	Percentage Corre (All)	
				(%)	(n)		
NgDNA21C2-04	Negative	Urine		Negative	CORE	100.0	51



Groups below n=5: AB Analitica (n=4), AB Analitica - AB Analitica REALQUALITY RQ (n=4), Abbott - Abbott Alinity m (n=1), BD Molecular Diagnostics (n=3), BD Molecular Diagnostics - BD ProbeTec (n=1), Diagenode (n=2), Diagenode - Diagenode Real Time kit (n=2), GeneProof (n=4), GeneProof - GeneProof Real Time PCR kit (n=4), QIAGEN (n=3), QIAGEN - QIAGEN Artus Real Time (n=3), Randox (n=1), Randox - Randox Multiplex Array (n=1), Roche - Roche Cobas 4800 (n=4), Roche - Roche Cobas 6800/8800 (n=4), Seegene (n=1), Seegene - Seegene Allplex (n=1), fast-track DIAGNOSTICS (n=1), fast-track DIAGNOSTICS - FTD real time PCR (n=1)

QCMD 2021 Neisseria gonorrhoeae DNA EQA Programme



Catalogue Code: QAB034126

Ref Code: NgDNA21 Challenge: Analysis Type:
C2 Qualitative

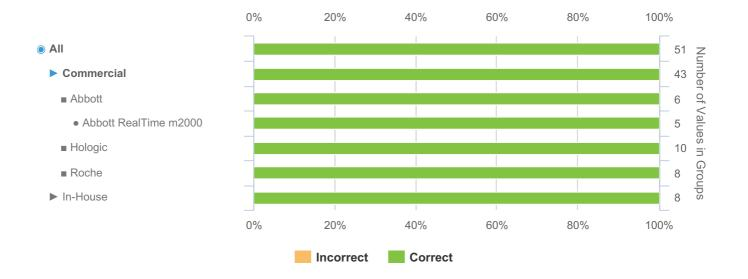
Dataset: 469994

Report UID: 2677/469994/3591

Laboratory CZ023

NgDNA21C2-05 - Qualitative Results Breakdown

Sample Code	Sample Content	Matrix	Sample Relationships	Detection Frequency	Sample Status	Percentage Correct (All)	
						(%)	(n)
NgDNA21C2-05	N. gonorrhoeae + C. trachomatis (LGV)	Urine		Frequently Detected	CORE	100.0	51



Groups below n=5: AB Analitica (n=4), AB Analitica - AB Analitica REALQUALITY RQ (n=4), Abbott - Abbott Alinity m (n=1), BD Molecular Diagnostics (n=3), BD Molecular Diagnostics - BD ProbeTec (n=1), Diagenode (n=2), Diagenode - Diagenode Real Time kit (n=2), GeneProof (n=4), GeneProof - GeneProof Real Time PCR kit (n=4), QIAGEN (n=3), QIAGEN - QIAGEN Artus Real Time (n=3), Randox (n=1), Randox - Randox Multiplex Array (n=1), Roche - Roche Cobas 4800 (n=4), Roche - Roche Cobas 6800/8800 (n=4), Seegene (n=1), Seegene - Seegene Allplex (n=1), fast-track DIAGNOSTICS (n=1), fast-track DIAGNOSTICS - FTD real time PCR (n=1)

Groups Rolled Up: Hologic - Hologic Aptima (n=10), In-House - Real-time In-House PCR (n=8)

QCMD © 2021. The QCMD EQA programme samples, associated reports and data generated during this programme are intended for External Quality Assessment (EQA) and Proficiency Testing (PT) purposes only. QCMD operates according to a strict Code of Practice which is in line with ISO/IEC 17043 and associated standards. Data reported in QCMD programmes is representative of a laboratory's standard diagnostic testing protocols irrespective of the technology they use. The data provided in the reports are based on technical information provided by the individual laboratories as part of the assessment process, as such it does not constitute a formal technology method comparison. All text and images produced by QCMD are the property of QCMD unless otherwise stated.

The reproduction and use of these materials is not permitted without the express written consent of QCMD. The use of the information provided in QCMD reports for commercial purposes is strictly prohibited.