Individual Report	QCMD Progra	2020 Aspe mme	ergillus spp. [DNA EQA		QCMD Quality Control for Malecular Diagnostics
Catalogue Code:	Ref Code:	Challenge:	Analysis Type:	Dataset:	Report UID:	Laboratory

414103

2677/414103/3108

CZ023

Qualitative

Intended Results / Panel Composition

ASPDNA20

S

QAF104140

Sample Code	Sample Content	Matrix	Sample Relationships ^[1]	Detection Frequency ^[2]	Sample Status ^[3]		Percentage Correct (All) ^[4]	
						(%)	(n)	
ASPDNA101S-01	Aspergillus fumigatus	Plasma	DS1_1	Frequently Detected	CORE	95.3	64	
ASPDNA101S-02	Aspergillus Negative	Plasma		Negative	CORE	96.9	64	
ASPDNA101S-03	Aspergillus fumigatus	Synthetic sputum	DS2_1	Frequently Detected	CORE	96.9	64	
ASPDNA101S-04	Aspergillus fumigatus	Plasma	DS1_2	Detected	CORE	89.1	64	
ASPDNA101S-05	Aspergillus fumigatus	Synthetic sputum	DS2_2	Detected	CORE	90.6	64	
ASPDNA101S-06	Aspergillus Negative	Synthetic sputum		Negative	CORE	90.6	64	
ASPDNA101S-07	Aspergillus niger	Synthetic sputum	DS3_1	Detected	CORE	79.7	64	
ASPDNA101S-08	Aspergillus niger	Synthetic sputum	DS3_2	Detected	EDUCATIONAL	76.6	64	

[1] Sample Relationships: Indicates the relationships of the samples within this challenge. The highest titre member of dilution series DS1 is indicated by DS1_1 and further members of the series as DS1_2, DS1_3 etc. in order of reducing titre. Additional dilution series are indicated by DS2 (e.g DS2_1, DS2_2 etc.), DS3 (e.g. DS3_1, DS3_2 etc.). If one duplicate pair is present this is indicated by 'D1'. Further duplicate pairs are indicated by 'D2', 'D3' etc.
[2] Detection Frequency: To aid qualitative analysis each panel member is assigned a frequency of detection. This is based on the peer group consensus of all qualitative results returned from participants within the EQA challenge / distribution.

[3] **Sample Status:** EQA samples are defined as "CORE" or "EDUCATIONAL". Core proficiency samples are reviewed by the QCMD Scientific Expert(s). This is on the basis of scientific information, clinical relevance, current literature and, where appropriate, professional clinical guidelines. Participating laboratories are expected to report core proficiency samples correctly within the EQA challenge / distribution.

[4] **Percentage Correct (All):** Percentage of datasets (%) reporting the correct qualitative result and the total number of datasets (n) reported for each panel member.

For further details please refer to the current participant manual.

Your Summary Results

EQA Assessment Group ^[1]

Core Panel Detection (Qualitative) Score [2]

Commercial

0

QCMD, Technology Terrace, Todd Campus, West of Scotland Science Park, Glasgow, G20 0XA Tel: +44 (0) 141 945 6474, Fax: +44 (0) 141 945 5795 Web: www.qcmd.org

Individual Report	QCMD Program		ergillus spp.	DNA EQ/		
Catalogue Code:	Ref Code:	Challenge:	Analysis Type:	Dataset:	Report UID:	Laboratory
QAF104140	ASPDNA20	S	Qualitative	414103	2677/414103/3108	CZ023

Core Panel Members Results

Sample Code	Qualitative Results		Your Quantitative Data (for information only) ^[3]			
	Percentage Correct (All) ^[4]	Your Result	Detection Score [6]	Reported Value	Unitage	Cycle Threshold
ASPDNA101S-01	95.3	Positive	٥		N/A	31.14
ASPDNA101S-02	96.9	Negative	0		N/A	-
ASPDNA101S-03	96.9	Positive	٥		N/A	32.8
ASPDNA101S-04	89.1	Positive	٥		N/A	35.36
ASPDNA101S-05	90.6	Positive	٥		N/A	37.32
ASPDNA101S-06	90.6	Negative	٥		N/A	-
ASPDNA101S-07	79.7	Positive	0		N/A	26.65

[1] **EQA Assessment Group:** To aid data analysis, participant results are grouped according to the molecular amplification/detection method specified within their molecular workflow for this challenge / distribution. For further details refer to the *Additional Information: Individual Panel Member Analysis* section of this report.

[2] Core Panel Detection (Qualitative) Score: An overall core panel detection score provided per challenge / distribution.

[3] **Quantitative Data (for information only):** This is the quantitative value, unitage and cycle threshold you provided when you submitted your results. For qualitative programmes this information is not used as part of your formal EQA assessment.

[4] Percentage Correct (All): Percentage of datasets (%) reporting the correct qualitative results for each panel member.

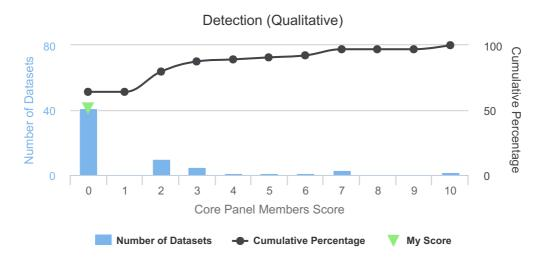
[5] Your Result: The qualitative result you reported for each sample within this EQA challenge / distribution.

[6] **Detection Score:** Your detection (qualitative) scores are based on the assigned detection frequency of each panel members, where 0 (zero) is "highly satisfactory" and 3 (three) is "highly unsatisfactory". Scores are provided for individual panel members.

For further details please refer to the current participant manual.

Individual Report	rt Programme			NA EQA		
Catalogue Code: QAF104140	Ref Code: ASPDNA20	Challenge: S	Analysis Type: Qualitative	Dataset: 414103	Report UID: 2677/414103/3108	Laboratory CZ023

Core Panel Member Score Breakdown



Core Panel Member Score Breakdown - Detection: This figure gives you a breakdown of the qualitative detection scores for all qualitative datasets returned within this EQA challenge / distribution independent of the EQA assessment group. Panel detection scores are generated from only those panel members that are defined as "CORE".

For further details please refer to the current participant manual.

My Workflow Details

The details of the workflow(s) used to submit your results for this challenge.

Name	Aspergillus PCR Kit (v3)
Description	
Targets	F Aspergillus speciesF Aspergillus terreus
Assays	 Extraction - Manual Extraction Process Commercial Kit Manufacturer: GeneProof Kit Type: PathoegenFree DNA Isolation Kit Amplification - GeneProof - croBEE Real-Time PCR System Commercial Kit Manufacturer: GeneProof Kit Manufacturer: GeneProof Kit Type: Aspergillus PCR Kit Kit Version: ISEX

Individual Report	QCMD Program		ergillus spp.	DNA EQ/		
Catalogue Code:	Ref Code:	Challenge:	Analysis Type:	Dataset:	Report UID:	Laboratory
QAF104140	ASPDNA20	S	Qualitative	414103	2677/414103/3108	CZ023

Educational Panel Members Results

Sample Code	Qualitative Results			Your Quantitative Data (for information only) [1]		
	Percentage Correct (All) [2]	Your Result ^[3]	Detection Score [4]	Reported Value	Unitage	Cycle Threshold
ASPDNA101S-08	76.6	Positive	0		N/A	29.98

[1] **Quantitative Data (for information only):** This is the quantitative value, unitage and cycle threshold you provided when you submitted your results. For qualitative programmes this information is not used as part of your formal EQA assessment.

[2] Percentage Correct (All): Percentage of datasets (%) reporting the correct qualitative results for each panel member.

[3] Your Result: The qualitative result you reported for each sample within this EQA challenge / distribution.

[4] **Detection Score:** Your detection (qualitative) scores are based on the assigned detection frequency of each panel members, where 0 (zero) is "highly satisfactory" and 3 (three) is "highly unsatisfactory". Scores are provided for individual panel members.

For further details please refer to the current participant manual.

Further Programme Details

Number of Participants	70
Number of Countries	23
Number of Respondents	59
Number of Datasets Submitted	64
Qualitative Results Returned	64 (100.0%)

EQA Programme Aims

To assess the qualitative detection of Aspergillus species at different concentrations.

Feedback and Enquiries

Participants are encouraged to read the QCMD Participants' Manual, which can be downloaded from the QCMD website.

Any enquiries should be submitted through the 'Contact Us' form that you can find in the 'Help' section of your QCMD (ITEMS) Participant Profile Area.

Individual Report		CMD 2020 Aspergillus spp. DNA EQA Programme				
Catalogue Code: QAF104140	Ref Code: ASPDNA20	Challenge : S	Analysis Type: Qualitative	Dataset: 414103	Report UID: 2677/414103/3108	Laboratory CZ023

Panel member analysis is separated into CORE samples followed by EDUCATIONAL samples.

Additional Core Samples Information

The following section has been categorised as shown below:

Core ► Qualitative

Individual Panel Member Analysis (Qualitative)

Qualitative analysis for each panel member is provided in relation to your EQA assessment group. EQA assessment groups are established using the molecular workflow information reported by all participants within this EQA challenge / distribution. The principal level of assessment is at the individual method level which is defined based on your reported "amplification/detection method" and other laboratories using the same or similar amplification/detection methods.

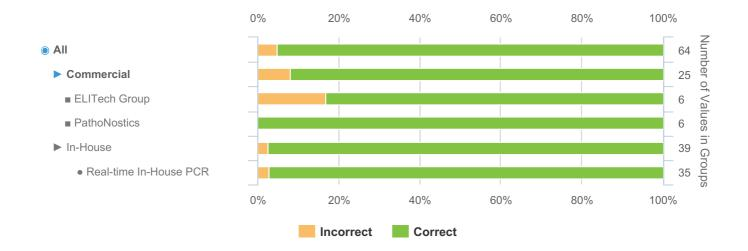
To allow meaningful assessment at the individual method level the EQA assessment group must consist of 5 or more datasets. If there are not sufficient datasets at the individual method level then your results will be included within a higher EQA assessment group based on whether it is a commercial or in house technology/method. The highest level assessment grouping is "All" participant reported qualitative results.

A breakdown of qualitative results reported by participants on each of the panel members within this EQA challenge / distribution is provided below. You can compare your results to those within your EQA assessment group and those obtained within other EQA assessment groups or to the overall consensus for each sample within this EQA challenge / distribution.

Individual Report	QCMD 2 Program	CMD 2020 Aspergillus spp. DNA E rogramme				
Catalogue Code: QAF104140	Ref Code: ASPDNA20	Challenge: S	Analysis Type: Qualitative	Dataset: 414103	Report UID: 2677/414103/3108	Laboratory CZ023

ASPDNA101S-01 - Qualitative Results Breakdown

Sample Code	Sample Content	Matrix	Sample Relationships	Detection Frequency	Sample Status	Percentage (All)	e Correct
						(%)	(n)
ASPDNA101S-01	Aspergillus fumigatus	Plasma	DS1_1	Frequently Detected	CORE	95.3	64

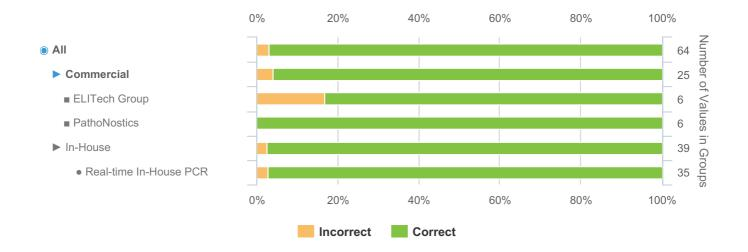


Groups below n=5: ADEMTECH (n=4), ADEMTECH - ADEMTECH Real Time PCR (n=4), Bio-Evolution (n=1), Bio-Evolution - Bio-Evolution Real Time PCR (n=1), Bruker (n=1), Bruker - Bruker Real Time PCR (n=1), GeneProof (n=4), GeneProof - GeneProof Real Time PCR kit (n=4), Myconostica (n=1), Myconostica - Myconostica MycAssay (n=1), QIAGEN (n=2), QIAGEN - QIAGEN Artus Real Time (n=2), In-House - Conventional In-House PCR (n=4)

Individual Report	QCMD 2 Program	2020 Aspe nme	ergillus spp. E	NA EQA		
Catalogue Code: QAF104140	Ref Code: ASPDNA20	Challenge: S	Analysis Type: Qualitative	Dataset: 414103	Report UID: 2677/414103/3108	Laboratory CZ023

ASPDNA101S-02 - Qualitative Results Breakdown

S	Sample Code	Sample Content	Matrix	Sample Relationships	Detection Frequency	Sample Status	Percentage Correct (All)		
							(%)	(n)	
A	ASPDNA101S-02	Aspergillus Negative	Plasma		Negative	CORE	96.9	64	

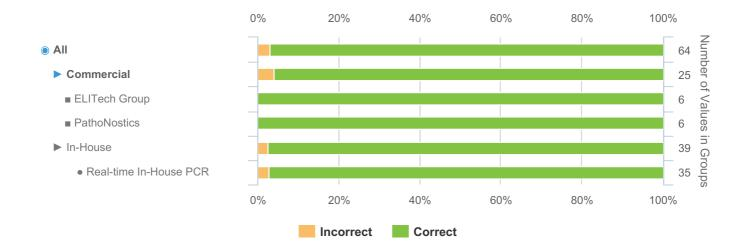


Groups below n=5: ADEMTECH (n=4), ADEMTECH - ADEMTECH Real Time PCR (n=4), Bio-Evolution (n=1), Bio-Evolution - Bio-Evolution Real Time PCR (n=1), Bruker (n=1), Bruker - Bruker Real Time PCR (n=1), GeneProof (n=4), GeneProof - GeneProof Real Time PCR kit (n=4), Myconostica (n=1), Myconostica - Myconostica MycAssay (n=1), QIAGEN (n=2), QIAGEN - QIAGEN Artus Real Time (n=2), In-House - Conventional In-House PCR (n=4)

Individual Report	_	QCMD 2020 Aspergillus spp. DNA EQA Programme				
Catalogue Code:	Ref Code:	Challenge:	Analysis Type:	Dataset:	Report UID:	Laboratory
QAF104140	ASPDNA20	S	Qualitative	414103	2677/414103/3108	CZ023

ASPDNA101S-03 - Qualitative Results Breakdown

Sample Code	Sample Content	Matrix	Sample Relationships	Detection Frequency	Sample Status	Percentage Correct (All)	
						(%)	(n)
ASPDNA101S-03	Aspergillus fumigatus	Synthetic sputum	DS2_1	Frequently Detected	CORE	96.9	64

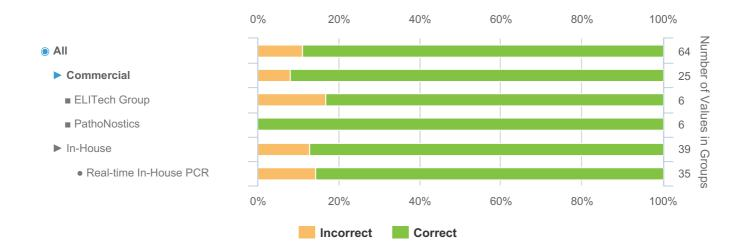


Groups below n=5: ADEMTECH (n=4), ADEMTECH - ADEMTECH Real Time PCR (n=4), Bio-Evolution (n=1), Bio-Evolution - Bio-Evolution Real Time PCR (n=1), Bruker (n=1), Bruker - Bruker Real Time PCR (n=1), GeneProof (n=4), GeneProof - GeneProof Real Time PCR kit (n=4), Myconostica (n=1), Myconostica - Myconostica MycAssay (n=1), QIAGEN (n=2), QIAGEN - QIAGEN Artus Real Time (n=2), In-House - Conventional In-House PCR (n=4)

Individual Report	QCMD Prograi	2020 Aspe mme				
Catalogue Code:	Ref Code:	Challenge:	Analysis Type:	Dataset:	Report UID:	Laboratory
QAF104140	ASPDNA20	S	Qualitative	414103	2677/414103/3108	CZ023

ASPDNA101S-04 - Qualitative Results Breakdown

Sample Code	Sample Content	Matrix	Sample Relationships	Detection Frequency	Sample Status	Percentage Correct (All)		
						(%)	(n)	
ASPDNA101S-04	Aspergillus fumigatus	Plasma	DS1_2	Detected	CORE	89.1	64	

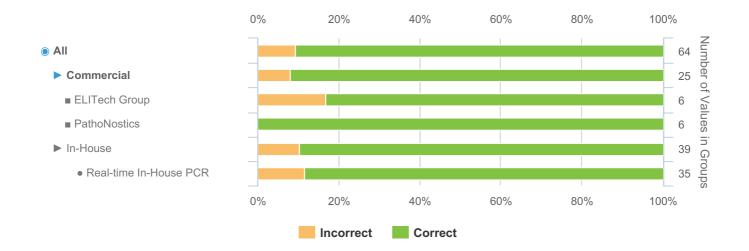


Groups below n=5: ADEMTECH (n=4), ADEMTECH - ADEMTECH Real Time PCR (n=4), Bio-Evolution (n=1), Bio-Evolution - Bio-Evolution Real Time PCR (n=1), Bruker (n=1), Bruker - Bruker Real Time PCR (n=1), GeneProof (n=4), GeneProof - GeneProof Real Time PCR kit (n=4), Myconostica (n=1), Myconostica - Myconostica MycAssay (n=1), QIAGEN (n=2), QIAGEN - QIAGEN Artus Real Time (n=2), In-House - Conventional In-House PCR (n=4)

Individual Report	QCMD Program		ergillus spp.	DNA EQ/		
Catalogue Code:	Ref Code:	Challenge:	Analysis Type:	Dataset:	Report UID:	Laboratory
QAF104140	ASPDNA20	S	Qualitative	414103	2677/414103/3108	CZ023

ASPDNA101S-05 - Qualitative Results Breakdown

Sample Code	Sample Content	Matrix	Sample Relationships	Detection Frequency	Sample Status	Percentage Correct (All)	
						(%)	(n)
ASPDNA101S-05	Aspergillus fumigatus	Synthetic sputum	DS2_2	Detected	CORE	90.6	64

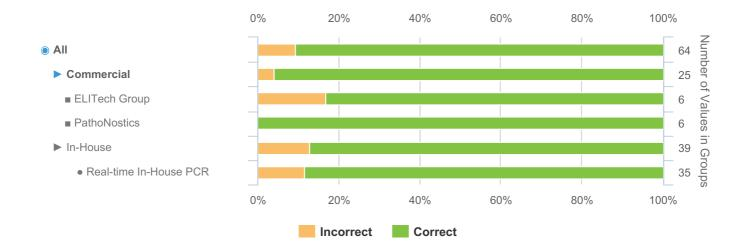


Groups below n=5: ADEMTECH (n=4), ADEMTECH - ADEMTECH Real Time PCR (n=4), Bio-Evolution (n=1), Bio-Evolution - Bio-Evolution Real Time PCR (n=1), Bruker (n=1), Bruker - Bruker Real Time PCR (n=1), GeneProof (n=4), GeneProof - GeneProof Real Time PCR kit (n=4), Myconostica (n=1), Myconostica - Myconostica MycAssay (n=1), QIAGEN (n=2), QIAGEN - QIAGEN Artus Real Time (n=2), In-House - Conventional In-House PCR (n=4)

Individual Report	QCMD Prograi	2020 Aspe mme				
Catalogue Code:	Ref Code:	Challenge:	Analysis Type:	Dataset:	Report UID:	Laboratory
QAF104140	ASPDNA20	S	Qualitative	414103	2677/414103/3108	CZ023

ASPDNA101S-06 - Qualitative Results Breakdown

Sample Code	Sample Content	Matrix	Sample Relationships	Detection Frequency	Sample Status	Percentag Correct (A	
						(%)	(n)
ASPDNA101S-0	6 Aspergillus Negative	Synthetic sputum		Negative	CORE	90.6	64

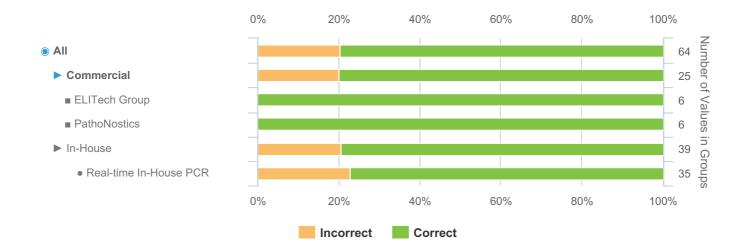


Groups below n=5: ADEMTECH (n=4), ADEMTECH - ADEMTECH Real Time PCR (n=4), Bio-Evolution (n=1), Bio-Evolution - Bio-Evolution Real Time PCR (n=1), Bruker (n=1), Bruker - Bruker Real Time PCR (n=1), GeneProof (n=4), GeneProof - GeneProof Real Time PCR kit (n=4), Myconostica (n=1), Myconostica - Myconostica MycAssay (n=1), QIAGEN (n=2), QIAGEN - QIAGEN Artus Real Time (n=2), In-House - Conventional In-House PCR (n=4)

Individual Report	_	QCMD 2020 Aspergillus spp. DNA EQA Programme				
Catalogue Code:	Ref Code:	Challenge:	Analysis Type:	Dataset:	Report UID:	Laboratory
QAF104140	ASPDNA20	S	Qualitative	414103	2677/414103/3108	CZ023

ASPDNA101S-07 - Qualitative Results Breakdown

Sample Code	Sample Content	Matrix	Sample Relationships	Detection Frequency	Sample Status	Percentage (All)	e Correct
						(%)	(n)
ASPDNA101S-07	Aspergillus niger	Synthetic sputum	DS3_1	Detected	CORE	79.7	64



Groups below n=5: ADEMTECH (n=4), ADEMTECH - ADEMTECH Real Time PCR (n=4), Bio-Evolution (n=1), Bio-Evolution - Bio-Evolution Real Time PCR (n=1), Bruker (n=1), Bruker - Bruker Real Time PCR (n=1), GeneProof (n=4), GeneProof - GeneProof Real Time PCR kit (n=4), Myconostica (n=1), Myconostica - Myconostica MycAssay (n=1), QIAGEN (n=2), QIAGEN - QIAGEN Artus Real Time (n=2), In-House - Conventional In-House PCR (n=4)

Individual Report	QCMD Progra	2020 Aspe mme	ergillus spp.	-	ality Control for Malecular Diagnostics	
Catalogue Code:	Ref Code:	Challenge:	Analysis Type:	Dataset:	Report UID:	Laboratory

414103

Qualitative

2677/414103/3108

CZ023

Additional Educational Samples Information

ASPDNA20

S

The following section has been categorised as shown below:

Educational
Qualitative

QAF104140

Individual Panel Member Analysis (Qualitative)

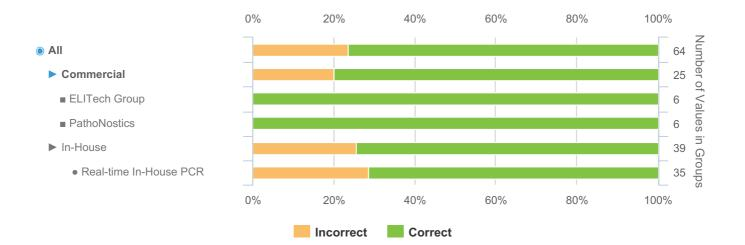
Qualitative analysis for each panel member is provided in relation to your EQA assessment group. EQA assessment groups are established using the molecular workflow information reported by all participants within this EQA challenge / distribution. The principal level of assessment is at the individual method level which is defined based on your reported "amplification/detection method" and other laboratories using the same or similar amplification/detection methods.

To allow meaningful assessment at the individual method level the EQA assessment group must consist of 5 or more datasets. If there are not sufficient datasets at the individual method level then your results will be included within a higher EQA assessment group based on whether it is a commercial or in house technology/method. The highest level assessment grouping is "All" participant reported qualitative results.

A breakdown of qualitative results reported by participants on each of the panel members within this EQA challenge / distribution is provided below. You can compare your results to those within your EQA assessment group and those obtained within other EQA assessment groups or to the overall consensus for each sample within this EQA challenge / distribution.

ASPDNA101S-08 - Qualitative Results Breakdown

Sample Code	Sample Content	Matrix	Sample Relationships	Detection Frequency	Sample Status	Percentage Correct (All)	
						(%)	(n)
ASPDNA101S-08	Aspergillus niger	Synthetic sputum	DS3_2	Detected	EDUCATIONAL	76.6	64



Individual Report	QCMD Progra	2020 Aspe mme	ergillus spp.	DNA EQA		QCMD Quality Control for Molecular Diagnostics
Catalogue Code:	Ref Code:	Challenge:	Analysis Type:	Dataset:	Report UID:	Laboratory

	QAF104140	ASPDNA20	S	Qualitative	414103	2677/414103/3108	CZ023
1					1) Die Evelutie	n (n-1) Die Evelution Die E	alution Deal Time

Groups below n=5: ADEMTECH (n=4), ADEMTECH - ADEMTECH Real Time PCR (n=4), Bio-Evolution (n=1), Bio-Evolution - Bio-Evolution Real Time PCR (n=1), Bruker (n=1), Bruker - Bruker Real Time PCR (n=1), GeneProof (n=4), GeneProof - GeneProof Real Time PCR kit (n=4), Myconostica (n=1), Myconostica - Myconostica MycAssay (n=1), QIAGEN (n=2), QIAGEN - QIAGEN Artus Real Time (n=2), In-House - Conventional In-House PCR (n=4)

Groups Rolled Up: ELITech Group - Elitech Elite Real Time kit (n=6), PathoNostics - PathoNostics Genius (n=6)

QCMD © 2020. The QCMD EQA programme samples, associated reports and data generated during this programme are intended for External Quality Assessment (EQA) and Proficiency Testing (PT) purposes only. QCMD operates according to a strict Code of Practice which is in line with ISO/IEC 17043 and associated standards. Data reported in QCMD programmes is representative of a laboratory's standard diagnostic testing protocols irrespective of the technology they use. The data provided in the reports are based on technical information provided by the individual laboratories as part of the assessment process, as such it does not constitute a formal technology method comparison. All text and images produced by QCMD are the property of QCMD unless otherwise stated.

The reproduction and use of these materials is not permitted without the express written consent of QCMD. The use of the information provided in QCMD reports for commercial purposes is strictly prohibited.